Teacher Registration for Mastering Products

Important: If you are using one of the following two texts, proceed to page 2. Urry et al., *Campbell Biology in Focus*, AP® Edition Reece et al., *Campbell Biology*, AP® Edition, 9/e All others, follow instructions below.

Step 1:

Go to the URL of the Mastering site for your subject area listed below.

Biology MasteringBiology.com

Chemistry MasteringChemistry.com

Environmental Science MasteringEnvironmentalScience.com

Anatomy & Physiology MasteringAandP.com

Physics MasteringPhysics.com

Astronomy MasteringAstromomy.com

Geology/Oceanography MasteringGeology.com

Mastering Geography Mastering Geography.com

Step 2:

Select Instructors

Do not choose High School teachers register here.



Step 3:

Select –Yes
Skip to page 3 and continue.



ALWAYS LEARNING PEARSON

Mastering Teacher Registration for:

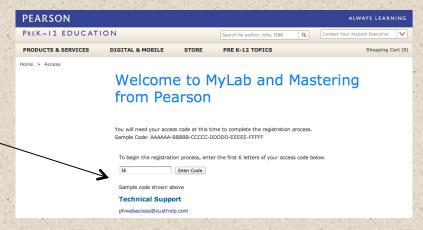
Urry et al., Campbell Biology in Focus AP® Edition,1/e Reece et al., Campbell Biology AP® Edition,9/e

Step 1:

Go to www.PearsonSchool.com/Access



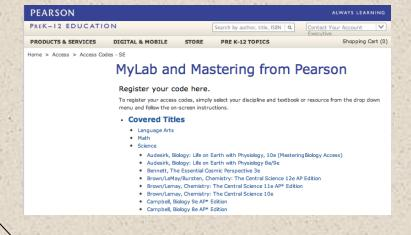
Enter the letters "SE" in the box and click the Enter Code button.



Step 3:

Select Covered Titles, then choose Science and choose your title.

If this information matches your title, select Teacher Registration.

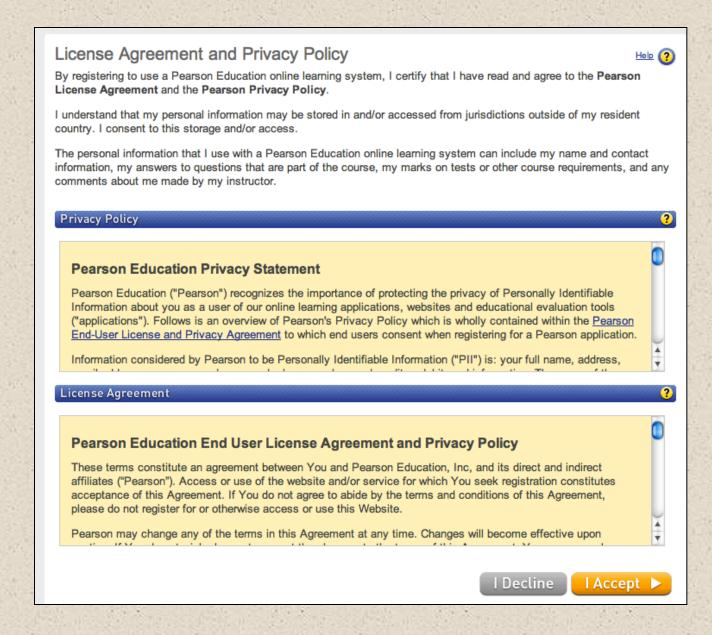




AP® is a trademark registered and/or owned by the College Board, which was not involved in the production of, and does not endorse, this product.

Step 4:

Read and Accept
Pearson's Privacy Policy
and Licensing Agreement



Step 5:

Creating your Pearson Account

Do you have a Pearson Education Account?

Select:

No, if this is your first Pearson MyLab product.

You will asked to create your user name and password.

Yes, if you are already registered for a Pearson MyLab product.

You will be asked to enter your existing user name and password.

Not Sure, the system will check for you.

Access Code

Once you've created or entered your Pearson Account, enter your 6-part access code in the boxes provided.

Step 6:

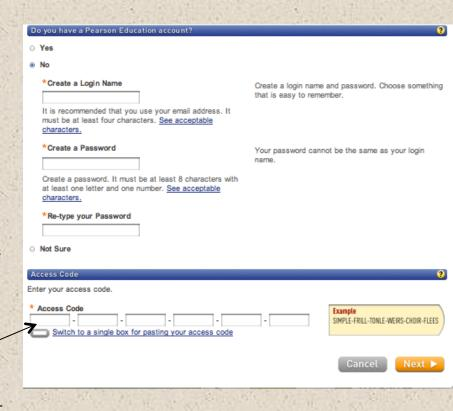
Entering your profile.

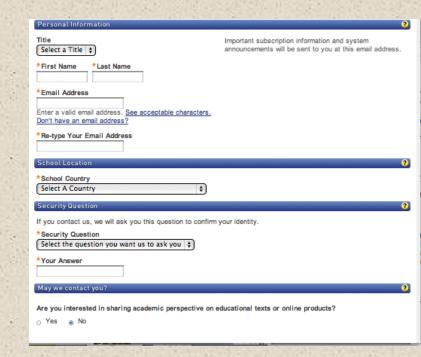
Personal Information:

It is recommended that you use your School Email address.

School Location:

When in this section, after entering your school zip code a list of schools will appear. You will NOT see your school listed here. Select OTHER and manually enter your information. When complete, select NEXT.





4

Step 7:

On Screen Confirmation. You will also receive an email confirmation.

Important:

Some confirmation pages will list two options:

You now have access to:

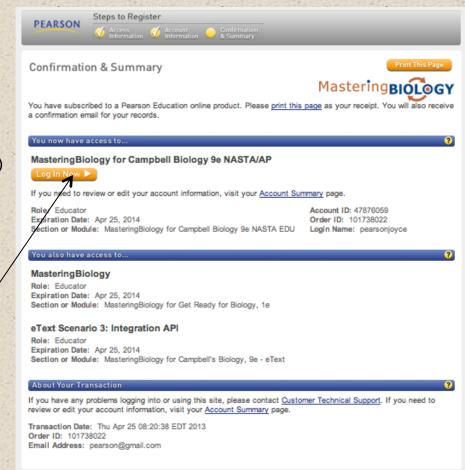
Mastering (name of your program)
OR

MyLab/Mastering New Design

To ensure you enter the correct program, you MUST select the listing for Mastering(name of your program).

Select Log In Now to enter to your site.

NOTE: If you close this window, you can log back in at anytime by entering the URL for your subject area. See below.



Biology MasteringBiology.com

Chemistry MasteringChemistry.com

Environmental Science Mastering Environmental Science.com

Anatomy & Physiology MasteringAandP.com

Physics MasteringPhysics.com

Astronomy MasteringAstromomy.com

Geology/Oceanography MasteringGeology.com

Mastering Geography Mastering Geography.com

Sign in with the user name and password you created during the registration process.



ALWAYS LEARNING PEARSON